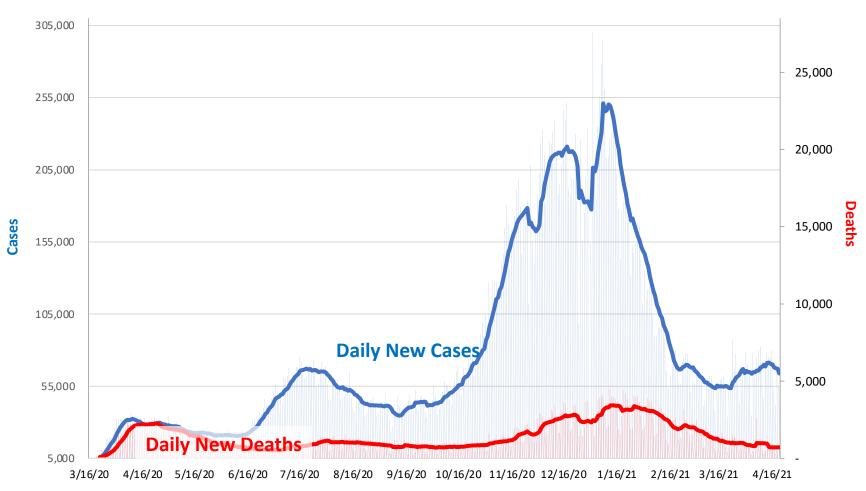
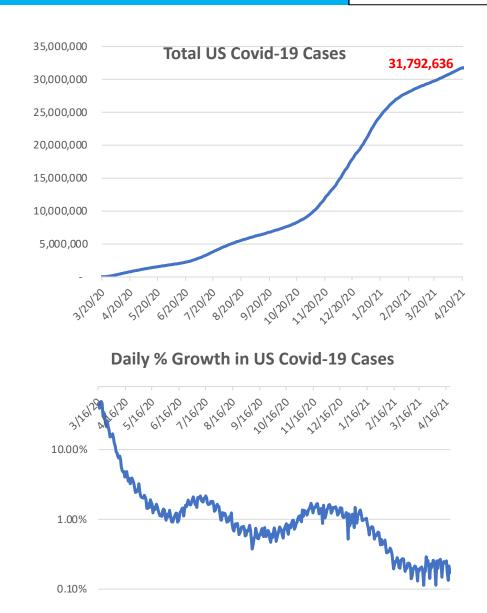
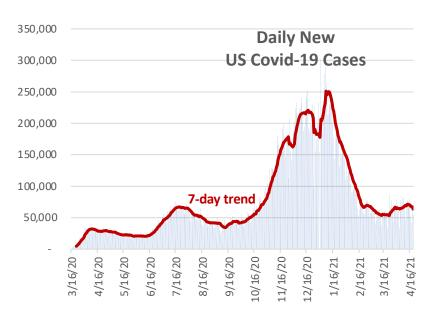
## **Daily US Covid-19 Trend**

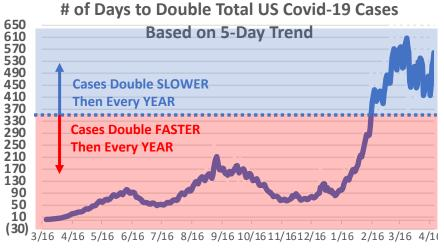




<sup>\*</sup>Novel Corona Virus (COVID-19) epidemiological data compiled by the Johns Hopkins University Center for Systems Science and Engineering (JHU CCSE) as of 04/20/2021









<sup>\*</sup>Novel Corona Virus (COVID-19) epidemiological data compiled by the Johns Hopkins University Center for Systems Science and Engineering (JHU CCSE) as of 04/20/2021

5,100

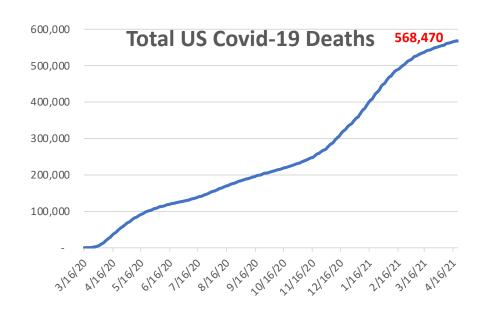
4,100

3,100

2,100

1,100

100

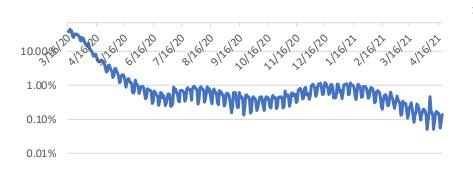


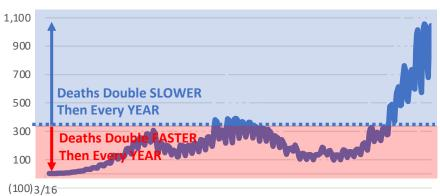
Daily New
US Covid-19 Deaths

# of Days to Double Total US Covid-19 Deaths
Based on 5-Day Trend

7-day trend

Daily % Growth in US Covid-19 Deaths







<sup>\*</sup>Novel Corona Virus (COVID-19) epidemiological data compiled by the Johns Hopkins University Center for Systems Science and Engineering (JHU CCSE) as of 04/20/2021